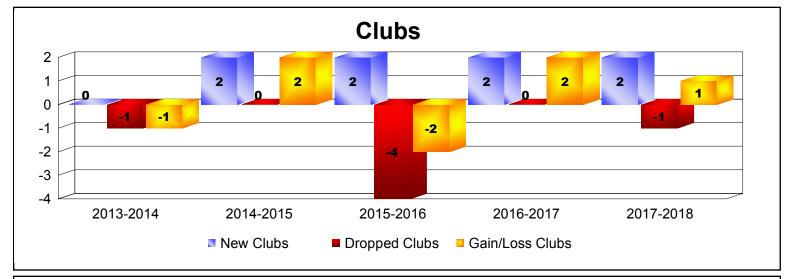
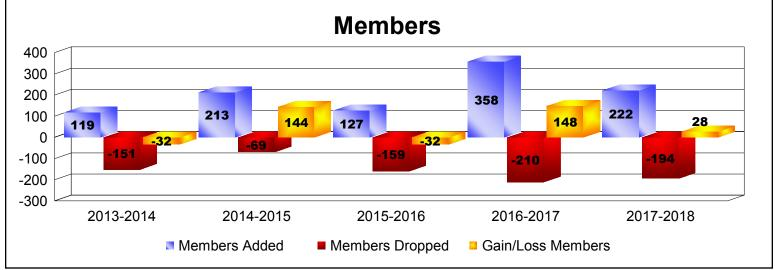
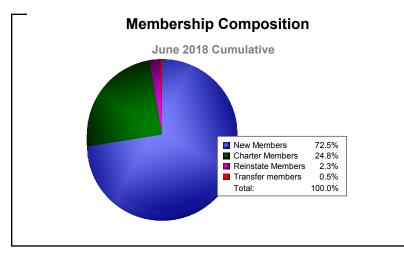
District R 2

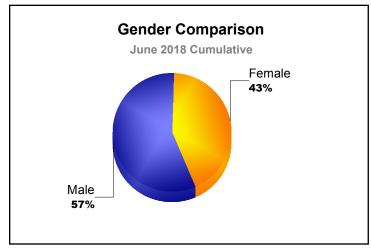
As of June 2018 Cumulative

Year	New Clubs	Dropped Clubs	Gain/ Loss Clubs	New Members	Charter Members	Reinstate Members	Transfer Members	Total Member Added	Total Members Dropped	Gain/ Loss Members
2013-2014	0	-1	-1	69	13	37	0	119	-151	-32
2014-2015	2	0	2	157	53	2	1	213	-69	144
2015-2016	2	-4	-2	79	44	1	3	127	-159	-32
2016-2017	2	0	2	228	91	38	1	358	-210	148
2017-2018	2	-1	1	161	55	5	1	222	-194	28
Average	2	-1	0	139	51	17	1	208	-157	51









MBR0065 Page 1 of 1 8/27/2018 9:27:50AM